5th Floor, 91, Bhandari House, Nehru Place, New Delhi-110 019 Ph.: 26460670-4 / 26463773 Fax: 011-26460823

E-mail: milkfoodltd@milkfoodltd.com, Website: www.milkfoodltd.com CIN: L15201PB1973PLC003746 GST: 07AAACM5913B1ZY

November 12, 2021

MFL\SCY\2021 - 22 The Manager (Listing) The BSE Limited 1st Floor, New Trading Ring, Rotunda Building P J Towers, Dalal Street, Fort, Mumbai-400 001

> Sub: Outcome of Board Meeting held on November 12, 2021 Scrip Code No.: 507621

Dear Sir/Madam,

In terms of Regulation 30 and 33 of SEBI (Listing Obligations & Disclosure Requirements) Regulations, 2015, we have enclosed Unaudited Standalone and Consolidated Financial Results of the Company along with Limited Review Report thereon for the quarter and period ended September 30, 2021 approved by the Board of Directors of the Company at its Meeting held on November 12, 2021 in terms of Regulation 33 of the Regulations.

The Board Meeting commenced at 4.00 p.m. and concluded at 5.10 p.m.

This is for your information and records.

Thanking you,

Yours faithfully,

For MILKFOOD LIMPLEDD

Rakesh Kumar Thake

Company Secretary & Compliance officer

DELHI

Encl: As above



Regd. Office: P.O. Bahadurgarh-147021 Distt. Patiala (Punjab)

Phones: 0175-2381404 / 2381415 Fax: 0175-2380248

V.P.JAIN & ASSOCIATES

Chartered Accountants
Ambika Bhawan, F-1, First Floor,
4658-A/21, Ansari Road, Darya Ganj, New Delhi – 110002
Phone: 23276695, 9650992753
Email id-info1vpj@gmail.com

INDEPENDENT AUDITOR'S REVIEW REPORT ON REVIEW OF INTERIM STANDALONE FINANCIAL RESULTS

To
The Board of Directors
Milkfood Limited
5th Floor, Bhandari House, Nehru Place
New Delhi-110019

- 1. We have reviewed the accompanying Statement of Standalone Unaudited Financial Results along with the notes thereon, of Milkfood Limited, ("the Company") for the quarter and half year ended September 30th,2021("the Statement") being submitted by the Company pursuant to the requirement of Regulation 33 of the SEBI (Listing Obligations and Disclosure Requirements) Regulations, 2015, as amended.
- 2. This statement which is the responsibility of the Company's Management and approved by the Board of Directors, has been prepared substantially in accordance with the recognition and measurement principles laid down in the Indian Accounting Standard 34 "Interim Financial Reporting" ("Ind AS 34"), prescribed under section 133 of the Companies Act, 2013 read with relevant rules issued thereunder and other accounting principles generally accepted in India. Our responsibility is to issue a report on the Statement based on our review.
- 3. We conducted our review of the Statement in accordance with the Standard on Review Engagements (SRE) 2410, "Review of Interim Financial Information Performed by the Independent Auditor of the Entity" issued by the Institute of Chartered Accountants of India. This standard requires that we plan and perform the review to obtain moderate assurance as to whether the Statement is free of material misstatement. A review of interim financial information consists of making inquiries, primarily of company's personnel responsible for financial and accounting matters, and applying analytical and other review procedures. A review is substantially less in scope than an audit conducted in accordance with Standard on Auditing specified under section 143(10) of the



companies Act, 2013 and consequently does not enable us to obtain assurance that we would become aware of all significant matters that might be identified in an audit. Accordingly, we do not express an audit opinion.

4. Basis for Modified Opinion:

Attention is drawn to Note no.7 & 8 regarding re-evaluation of useful economic life and impairment of certain plant and machinery resulting in net credit on account of excess depreciation of Rs.2.72 crores in the financial results for the half year ending 30th September 2021 and overstatement of other equity and non-current assets as on 30th sept.2021 as per Ind As-8.

- 5. Based on our review conducted as stated in paragraph 4 above and read with the notes accompanying the Statement and except as described in paragraph 4 nothing has come to our attention that causes us to believe that the accompanying Statement prepared substantially in accordance with the aforesaid Indian Accounting Standard ('Ind AS') specified under Section 133 of the Companies Act, 2013, read with relevant rules issued thereunder and other accounting principles generally accepted in India, has not disclosed the information required to be disclosed in terms of Regulation 33 of the SEBI (Listing Obligations and Disclosure Requirements) Regulation 2015, as amended, including the manner in which it is to be disclosed, or that it contains any material misstatement.
 - (i) The Closing stock has been certified by the management in terms of quantity and value

6. Emphasis of Matter

Attention is drawn to the note no.10 regarding GST.Our conclusion is not qualified in this respect.



For VP Jain & Associates

Chartered Accountants

Firm's registration number: 015260N

arthak Madaan

Partner

Membership number: 547131

Place: New Delhi Date: 12.11.2021

UDIN: 21547131AAAABI1382

V.P.JAIN & ASSOCIATES

Chartered Accountants
Ambika Bhawan, F-1, First Floor,
4658-A/21, Ansari Road, Darya Ganj, New Delhi - 110002
Phone: 23276695, 9650992753
Email id-info1vpi@gmail.com

INDEPENDENT AUDITOR'S REVIEW REPORT ON REVIEW OF INTERIM CONSOLIDATED FINANCIAL RESULTS

To
The Board of Directors
Milkfood Limited
5th Floor, Bhandari House, Nehru Place
New Delhi-110019

- 1. We have reviewed the accompanying Statement of Consolidated Unaudited Financial Results along with the notes thereon, of Milkfood Limited, ("the Parent") and its subsidiary ("the Parent and its subsidiary together refer to as the Group") for the quarter and half year ended September 30th, 2021("the Statement") being submitted by the Parent pursuant to the requirement of Regulation 33 of the SEBI (Listing Obligations and Disclosure Requirements) Regulations, 2015, as amended.
- 2. This statement which is the responsibility of the Parents Management and approved by the Parents Board of Directors, has been prepared substantially in accordance with the recognition and measurement principles laid down in the Indian Accounting Standard 34 "Interim Financial Reporting" ("Ind AS 34"), prescribed under section 133 of the Companies Act, 2013 read with relevant rules issued thereunder and other accounting principles generally accepted in India. Our responsibility is to issue a report on the Statement based on our review.
- 3. We conducted our review of the Statement in accordance with the Standard on Review Engagements (SRE) 2410, "Review of Interim Financial Information Performed by the Independent Auditor of the Entity" issued by the Institute of Chartered Accountants of India. This standard requires that we plan and perform the review to obtain moderate assurance as to whether the Statement is free of material misstatement. A review of interim financial information consists of making inquiries, primarily of Parents personnel responsible for financial and accounting matters, and applying analytical and other review procedures. A review is substantially less in scope than an audit conducted in accordance with Standard on Auditing specified under section 143(10) of the companies Act, 2013 and consequently does not enable us to obtain assurance that we would become aware of all significant matters that might be identified in an audit. Accordingly, we do not express an audit opinion.

4. Basis for Modified Opinion:

Attention is drawn to Note no.7 & 8 regarding re-evaluation of useful economic life and impairment of certain plant and machinery resulting in net credit on account of excess depreciation of Rs.2.72 crores in the financial results for the half year ending 30th September 2021 and overstatement of other equity and non-current assets as on 30th sept.2021 as per Ind As-8.

5. Based on our review conducted as stated in paragraph 3 above, matter described in paragraph 5 and read with the notes accompanying the Statement and except as described in paragraph 4 nothing has come to

our attention that causes us to believe that the accompanying Statement prepared substantially in accordance with the aforesaid Indian Accounting Standard ('Ind AS') specified under Section 133 of the Companies Act, 2013, read with relevant rules issued thereunder and other accounting principles generally accepted in India, has not disclosed the information required to be disclosed in terms of Regulation 33 of the SEBI (Listing Obligations and Disclosure Requirements) Regulation 2015, as amended, including the manner in which it is to be disclosed, or that it contains any material misstatement.

(i) The Closing stock has been certified by the management in terms of quantity and value.

6. Emphasis of Matter

Attention is drawn to the note no.10 regarding GST. Our conclusion is not qualified in this respect.

7. We did not review the financial results of the only one wholly subsidiary company, namely MFL Trading Pvt Ltd included in consolidated financial results, whose interim financial results reflect total assets of Rs NIL, Total Revenues of Rs NIL, Total Net Loss after tax of Rs NIL and Total Comprehensive Loss of Rs NIL for the quarter and half year ended 30.09.2021, as considered in the statement. The Interim financial results and other financial information have been reviewed by other Auditors, whose report has been furnished to us by the management. Our conclusion on the statements, in so far as it relates to the amounts and Disclosures included in the respect of this subsidiary is based solely on the report of other auditor.

Our conclusion on the Statement in respect of matter stated above is not modified with respect to our reliance on the work done and the report of the other auditors.

Place: New Delhi Date: 12.11.2021

UDIN: 21547131AAAABJ5488

For V P Jain & Associates

Chartered Accountants

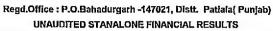
FRN: 015260N

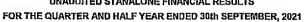
Sarthak Ma

Partner

MNO: 547131

CIN: L15201PB1973PLC003746 & E-mail :milkfoodltd@milkfoodltd.com Ph.011-26420670-74, Fax: 011-26420823







Rs. In Lacs

	Particulars		Quarter Ended		Lie IS Ve-	- Laborat	Rs. In Lacs Year Ended
S.No	raiticulais				Half Year ended		
S.NO		30.09.2021	30,06,2021	30.09.2020	30.09.2021	30.09.2020	31.03.2021
		(Unaudited)	(Unaudited)	(Unaudited)	(Unaudited)	(Unaudited)	(Audited)
1	Income from operations	1	2	3	4	5	6
	•	6,360	7.400				
	(a) Revenue from operations (b) Other income	6,169 283	7,102	7,631	13,271	15,661	36,791
	Total income		9	16	292	32	39
_		6,452	7,111	7,647	13,563	15,693	36,830
2	Expenses	4.504	F 070				
	(a) Cost of materials consumed	4,594	5,058	5,229	9,651	12,299	28,317
	(b) Changes in inventories of finished goods, work-in- progress and stock-in-trade	379	957	984	1,336	599	2,468
	(c) Employee benefits expense	553	516	491	1,069	1,020	2,131
	(d) Finance cost	186	186	219	372	445	821
	(e) Depreciation and amortisation expense	104	223	223	327	441	875
	(f) Other expenses	386	335	332	721	705	1,892
	Total expenses	6,202	7,275	7,478	13,476	15,509	36,504
3	Profit before Taxes (1-2)	250	(164)	169	87	184	326
4	Tex expense						
	a) Current Tax	22	1.4.1	41	22	48	71
	b) Adjustment of tax ralated to ealier period	-			_	1.5	2
	c) MAT credit recognition	(22)	_	_	(22)	_	(63)
	d) Deferred Tax Charges / (credit)		_	-	<u> </u>		72
	Total tax expenses	-		41		48	82
5	Net Profit / (Loss) for the period (3 ± 4)	250	(164)	128	87	136	244
6	Other Comprehensive Income / (Loss)						
	Items that will not be reclassified to profit or (loss)	(23)	20	7	(3)	13	(9)
7	Net Profit / (Loss) after tax (5 \pm 6)	227	(144)	135	84	149	235
8	Paid-up Equity Share Capital (Face Value of the Share is Rs.10/- each)	489	489	489	489	489	489
9	Other Equity						11,904
10	Earnings per share						
	(of Rs. 10/- each) (not annualised):						
	(a) Basic	5.12	. (3.35)	2.62	1.77	2.78	4.98
	(b) Diluted	5.12	(3.35)	2.62	1.77	2.78	4,98

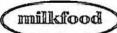


herous



CIN:L15201PB1973PLC003746

STANDALONE BALANCE SHEET AS AT 30th SEPTEMBER 2021



('Rs. in Lacs)

		As at 30.09.2021	As at 31.03.2021
	Particulars	(Unaudited)	(Audited)
A	ASSETS	-	
1	Non-current assets		
	Property, plant and equipment	18,138	18,09
	Capital work in progress	365	16,05
	Right -of -use -assets	21	16
	Biological assets		23
	Financial assets	203	4.
	- Investments	2	
	- Trade receivable	3	
		12	
	- Deposit, loans & advances	89	1
	Other non-current assets	1,066	1,0
	Total non - current assets	19,897	19,8
2	Current assets		
	Inventories	2,018	3,2
	Financial assets		
	- Trade receivables	5,961	5,3
	- Loans	41	
	- Cash and cash equivalents	4	
	- Others	35	
	Other current assets	2,098	2,2
	Current tax assets (net)	12	
	Total current assets	10,169	11,1
	TOTAL ASSETS	30,066	30,9
В	EQUITY AND LIABILITIES		
1	Shareholders' funds		
•	Equity share capital	489	4
	Other equity	11,499	11,4
			11,9
	Total equity	11,988	l I 3
2	Non-current liabilities		
	Financial liabilities		
	- Borrowings	1,355	1,5
	- Other financial liabilities	7,293	7,2
	- Lease liabilities	16	
	Deffered tax liabilities (net)	998	9
	Provisions	196	1
	Total non - current liabilities		
3	Current liabilities		
	Financial liabilities		
	- Borrowings	4,984	4,6
	- Lease laibilities	7,304]
	- Trade payable	_	
	Total outstanding dues of micro enterprises and small enterprises	46	
	Total outstanding dues of creditors other than above		
		1,986	2,7
	- Other financial liabilities	951	1,2
	Other current liabilities	117	
	Provisions	136	1
	Total current liabilities	8,220	8,8
	Total darrest industries	30,066	





luch

MILKFOOD LIMITED CIN:L15201PB1973PLC003746

STANDALONE CASH FLOW STATEMENT FOR THE SIX MONTHS ENDED 30 SEPT, 2021



(Rs. in Lakhs)

DALONE CASH FLOW STATEMENT FOR THE SIX WONTED ENDED SO SEFT, 202		(RS. III Lakiis)	
	For the	For the	
	Year Ended	Year Ended	
	31st March, 2021	31st March, 2021	
Cash flow from operating activities:			
Net profit before taxation	87	326	
Adjustments for :			
Depreciation and amortisation expense	327	875	
Finance costs	372	821	
Liabilities no longer required written back	(308)	(29)	
Provision for doubtful debts/ bad debts/ balance written off	4	5	
Provision for slow / non moving inventory / others	-	7	
Loss/ (Gain) on sale of properties , plant & equipment	-1	(2)	
Interest income	(11)	(9)	
Operating profit before working capital changes	471	1994	
Changes in working capital		,	
Adjustments for (increase) / decrease in operating assets:			
Inventories	1263	2571	
Trade receivables	(530)	(2121)	
Other current & non current assets	260	(1577)	
Adjustments for increase / (decrease) in operating liabilities:		\	
Trade payables	(757)	(322)	
Other current & non current liabilities	(232)	874	
Provision	(10)	(3)	
Cash Generated From Operations	466	1415	
Income tax (paid) /refund (net)	(12)	(82)	
Net cash flow from operating activities (A)	454	1333	
Cash flow from investing activities:	1	1000	
Capital expenditure on property , plant and equipments (including CWIP)	(261)	(784)	
Investment in boilogical assets	36	(9)	
Proceeds from sale of properties , plant and equipment		30	
Interest received	11	9	
Net cash flow used in investing activities (B)	(214)	(754)	
Cash flow from financing activities:	(21-7)	(10-5)	
Repayment of borrowings	96	192	
Repayment of lease liabilities	(52)	(116	
Finance costs paid		(821)	
i ilianoe costo palu	(372)	(021	
Net cash flow used in financing activities (C)	(328)	(745	
Net increase / (decrease) in cash & cash equivalents (A+B+C)	(88)	(166	
Cash and cash equivalents at the beginning of the year	92	258	
Cash and cash equivalents at the end of the year	4	92	

For and on-behalf of the Board of Directors of Milkfood Ltd

(K.K.Kohli) Director

DIN:00127337

Place: New Delhi

Date: 12th November, 2021





Notes:

6

7

8

9

- The unaudited standalone financial results of the Company have been reviewed by the Audit Committee and approved by the Board of Directors at their respective meetings held on November 12, 2021. The statutory auditors have carried out limited review under regulation 33 of the SEBI (Listed Obligations and Disclosure Requirement) Regulation, 2015 and expressed an modified audit opinion on these results.
- The financial results of the Company have been prepared in accordance with Indian Accounting Standards (Ind AS) notified under the Companies (Indian Accounting Standards) Rules, 2015 as amended by the Companies (Indian Accounting Standards) (Amendment) Rules, 2016
- The company is operating under a single segment i.e., "Dairy Products comprising Ghee, Milk Powder, Casein & Whey Powder" and therefore there are no reportable segments as per IND AS-108 "Operating Segment".
- 4 Contingent Liabilities Claims against the company not acknowledged as debts Rs. 78 Lacs as certified by the management,
- 5 Deferred tax Liability /Assets, provision for non-moving inventories is recognized at the year end.
 - Trade receivables/payable/advance to suppliers & security deposits(received & made) balances are confirmed at the year end. The classification of these balances as current/non-current are certified by the management. In the opinion of the management trade receivables, trade payables, advance to suppliers/employees and security deposits are good for recovery/payment.
 - The company has taken a view on the basis of technical advice that plant in the dairy industry use non-corrosive raw materials, the expected life of the plant and machinery should be 35 years against which the company is providing depreciation on the basis of 20 years of life.
 - The calculation for financial year 2016-17 onwards on the basis of 35 years, expected life has resulted into excess depreciation of Rs. 6.98 Crores. The amount of net diminution in the value of certain plant and machinery amounts to Rs. 4.26 Crore. The company has taken the excess depreciation of Rs. 2.72 Crores in the current year profit and loss accounts. Thus according to IND AS-8 the reserves and assets of the company are over stated by the said sum.
 - The outbreak of Covid-19 pandemic has caused significant disturbance and slowdown of economic activities globally. The lockdowns ordered by most of the State Government have resulted in slow down in economic activities and also the business operations of the Company in terms of sales and production. The Revenue from operations for the half year ended 30.09.2021 has fallen by Rs 2390 Lacs resulting in decline in the Profits before tax by Rs 97 Lacs as compared to the corresponding figures of half year ending 30.09.2020. The management has considered the effects that has resulted from the pandemic on the generation of revenue, stocks, recoverabilty of Trade Receivables and carrying value of the assets. Based on the current indicators of future economic conditions and company engaged in dairy business (essential services), the management expects to generate sufficient revenue, recover the receivables and dispose of stocks. The management is closely monitoing the situation regarding any material changes in future economic conditions. Given the uncertainties, the final impact on Company's ability to recover assets in future may differ from that estimated as at the date of approval of these financial results. The Production Capacity of one plant remained under utililized due to less demand of Bulk Pack Ghee on account of Covid 19 pandemic. Manangement is of the view that this is the temporary phase and the plant will be substantially utilized for generating revenue when the demand of Bulk Pack Ghee increases in the subsequent quarters as the pandemic situation improves. The revenues have started improving in the recent months.
- Goods and Service Tax Department is generally verifying the transaction of the dealers vis input tax credit. In this regard, they have also carried out the verification of ITC of Four Dealers. The company has been cooperating in the investigating proceedings and has partially deposited a sum of Rs 16.27 Crores as Tax voluntarily under protest in the previous year. Legally the company has been advised of its success as the entire payment to the dealers is made through banking channels for purchases. The amount paid to the department under protest is shown as GST recoverable. Company has not received any show cause notice in this regard.
- Other Income includes interest of Rs.26.91 Lakhs receivable from the party on account of settlement arrived subsquent to the date of financial results.
- 12 Previous period figures have been recast/regrouped/reclassified wherever necessary to make them comparable with those of current period.

NEW

or and on behalf of Board of Directors Milkfood Limited

(K.K.Kohli) Director

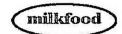
DIN:00127337

Date: 12th November, 2021





CIN: L15201PB1973PLC003746 & E-mail :milkfooditd@milkfooditd.com Ph.011-26420670-74 , Fax: 011-26420823



Regd.Office: P.O.Bahadurgarh -147021, Distt. Patiala(Punjab)
UNAUDITED CONSOLIDATED FINANCIAL RESULTS
FOR THE QUARTER AND HALF YEAR ENDED 30TH SEPTEMBER, 2021

Rs. In Lacs

	Particulars		Quarter Ended		Half Yea	r ended	Year Ended
S.No		30,09,2021	30.06.2021	30.09.2020	30.09.2021	30.09,2020	31.03.2021
		(Unaudited)	(Unaudited)	(Unaudited)	(Unaudited)	(Unaudited)	(Audited)
		1	2	3	4	5	6
1	Income from operations						
	(a) Revenue from operations	6,169	7,102	7,631	13,271	15,661	36,791
	(b) Other income	283	9	16	292	32	39
	Total income	6,452	7,111	7,647	13,563	15,693	36,830
2	Expenses						
	(a) Cost of materials consumed	4,594	5,05B	5,229	9,651	12,299	28,317
	(b) Changes in Inventories of finished goods, work-in-progress and stock-in-trade	379	957	984	1,336	599	2,468
	(c) Employee benefits expense	553	516	491	1,069	1,020	2,131
	(d) Finance cost	186	186	219	372	445	821
	(e) Depreciation and amortisation expense	104	223	223	327	441	875
	(f) Other expenses	386	335	332	721	705	1,892
	Total expenses	6,202	7,275	7,478	13,476	15,509	36,504
3	Profit before Taxes (1-2)	250	(164)	169	87	184	326
4	Tax expense		-	4	-	-	-
	a) Current Tax	22	-	41	22	48	71
	b) Adjustment of tax ralated to eatier period	•	, -	-	4	-	2
	c) MAT credit recognition	(22)	-	-	(22)	. •	(63)
	d) Deferred Tax Charges / (credit)	-	_		_	-	72
	Total tax expenses	-	-	41	-	48	82
5	Net Profit / (Loss) for the period (3 ± 4)	250	(164)	128	87	136	244
6	Other Comprehensive Income / (Loss)						
	Items that will not be reclassified to profit or (loss)	(23)	20	7	(3)	13	(9)
7	Net Profit / (Loss) after tax (5 + 6)	227	(144)	135	'84	149	235
8	Paid-up Equity Share Capital (Face Value of the Share is Rs.10/- each)	489	489	489	489	489	489
9	Other Equity 6						11,902
10	Earnings per share						
	(of Rs. 10/- each) (not annualised):		1		7		
	(a) Basic	5.12	(3.35)		1.77	2.78	4.98
	(b) Diluted	5.12	(3.35)	2.62	1.77	2.78	4.98



husen



ASSETS A	ISO	:201PB1973PLC003746 LIDATED BALANCE SHEET AS AT 30th SEPTEMBER 2021		('Rs. in la
ASSETS			As at 30.09.2021	As at 31.03.2021
Non-current assets Property, plant and equipment 18,133 16 16,133 16,133 16,133 16 16,133 16 16,133 16 16,133 16,133 16 16,133 16,133 16 16,133		Paruculais	(Unaudited)	(Audited)
Property, plant and equipment		ASSETS		
Capital work in progress Right-of-use-assets 24 24 25 25 26 26 26 26 26 26		Non-current assets		
Right - 0f-use - assets 203		Property, plant and equipment	18,138	18,
Biological assets 203 Financial assets 1		Capital work in progress	365	·
Financial assets		Right -of -use -assets	21	
Financial assets		Biological assets	203	
- Trade receivable - Deposit, loses & advances Other non-current assets 1,666 1,66		Financial assets	0	
- Trade receivable		- Investments	2	
Other non-current assets		- Trade receivable		
Current assets 19,896 15		- Deposit, loans & advances	89	
Current assets 19,896 15		, .		1,
Current assets Inventories 2,018 3 5 5 5 5 5 5 5 5 5		Total non - current assets		19,
Inventories 2,018 3 5 5 5 5 5 5 5 5 5	?			
Financial assets		Current assets		
- Trade receivables		Inventories	2,018	3,
- Loans - Cash and cash equivalents - Cash and cash equivalents - Others Other current assets Current tex assets (net) Total current assets 12,098 12 Total current assets 10,169 11 TOTAL ASSETS 30,065 30 EQUITY AND LIABILITIES Shareholders' funds Equity share capital Other equity 11,497 11 Total equity 11,986 11 Non-current liabilities Financial liabilities - Borrowings - Other financial liabilities - Lease liabilities Deffered tax liabilities (net) Provisions Total non - current liabilities Financial liabilities - Trade payable Total outstanding dues of micro enterprises and small enterprises - Other financial liabilities - Total outstanding dues of recitiors other than above - Other financial liabilities		Financial assets		
- Cash and cash equivalents - Others - Others - Others - Other current assets - Current tex assets (net) - Total current assets - Total c		- Trade receivables	5,961	5,
Other current assets 2,098 3,065 3,005		- Loans	41	
Other current tassets 2,098 12 12 12 10,169 11 12 10,169 13 14 15 15 10,169 15 15 15 15 15 15 15 1		- Cash and cash equivalents	4	
Current tax assets (net) Total current assets 10,165 11		- Olhers	35	
Current tax assets (net) Total current assets 12 10,165 11 10,165 12 10,165 13 13 14 14 14 14 14 14		Other current assets	2,098	2,
Total current assets 10,169 17		Current tax assets (net)		
### EQUITY AND LIABILITIES Shareholders' funds			10,169	11,
EQUITY AND LIABILITIES Shareholders' funds		TOTAL ASSETS	30,065	30,9
Shareholders' funds Equity share capital Other equity Total equity Non-current liabilities Financial liabilities - Borrowings - Current liabilities - Lease liabilities - Lease liabilities - Provisions Total non - current liabilities - Borrowings - Current liabilities - Total non - current liabilities - Borrowings - Lease liabilities - Total non - current liabilities - Total non - current liabilities - Total non - current liabilities - Current liabilities - Trade payable - Total outstanding dues of micro enterprises and small enterprises - Other financial liabilities	3			
Shareholders' funds		EQUITY AND LIABILITIES		
Equity share capital Other equity Total equity 11,497 11 Total equity 11,986 11 Non-current liabilities Financial liabilities - Borrowings - Other financial liabilities - Lease liabilities Deffered tax liabilities (net) Provisions Total non - current liabilities Financial liabilities Financial liabilities - Borrowings - Lease lalbilities - Trade payable Total outstanding dues of micro enterprises and small enterprises - Other financial liabilities - Other financial liabilities - Other current liabilities	1	<u></u>		
Other equity Total equity 11,497 11 Total equity 11,986 1: Non-current liabilities Financial liabilities - Borrowings - Other financial liabilities - Lease liabilities Deffered tax liabilities (net) Provisions Total non - current liabilities 9,858 Gurrent liabilities - Borrowings - Lease labilities - Borrowings - Lease labilities - Trade payable Total outstanding dues of micro enterprises and small enterprises - Other financial liabilities - Other financial liabilities - Other current liabilities			400	
Non-current liabilities Financial liabilities - Borrowings - Other financial liabilities - Lease liabilities - Lease liabilities - Lease liabilities - Current liabilities - Total non - current liabilities - Borrowings - Lease labilities - Borrowings - Lease labilities - Trade payable - Total outstanding dues of micro enterprises and small enterprises - Other financial liabilities - Other financial liabilities - Other current liabilities - Other current liabilities - Other current liabilities - Trade payable - Other financial liabilities - Total outstanding dues of creditors other than above - Other current liabilities - Total outstanding dues of creditors other than above - Other current liabilities - Total outstanding dues of creditors other than above - Other current liabilities - Total outstanding dues of creditors other than above - Other current liabilities - Total outstanding dues of creditors other than above - Other current liabilities - Total outstanding dues of creditors other than above - Other current liabilities - Total outstanding dues of creditors other than above - Total outstanding dues of creditors other than above - Other current liabilities - Total outstanding dues of creditors other than above - Total outstanding dues of creditors other than above				4
Non-current liabilities Financial liabilities - Borrowings - Other financial liabilities - Lease liabilities - Lease liabilities - Current liabilities (net) - Provisions Total non - current liabilities Financial liabilities - Borrowings - Lease labilities - Trade payable - Total outstanding dues of micro enterprises and small enterprises - Other financial liabilities - Other financial liabilities - Other current liabilities - Other current liabilities - Trade payable - Other financial liabilities - Other current liabilities - Total outstanding dues of creditors other than above - Other financial liabilities - Total outstanding dues of creditors other than above - Other current liabilities - Trade payable - Other current liabilities - Total outstanding dues of creditors other than above - Other financial liabilities - Total outstanding dues of creditors other than above - Other current liabilities - Total outstanding dues of creditors other than above - Other current liabilities - Total outstanding dues of creditors other than above - Other current liabilities - Total outstanding dues of creditors other than above - Other current liabilities - Total outstanding dues of creditors other than above - Other current liabilities - Total outstanding dues of creditors other than above		1		11,4
Non-current liabilities Financial liabilities - Borrowings - Other financial liabilities - Lease liabilities - Lease liabilities - Total non - current liabilities Gurrent liabilities - Borrowings - Lease labilities - Trade payable Total outstanding dues of creditors other than above - Other financial liabilities Other current liabilities - Other current liabilities - Trade payable - Other current liabilities - Other current liabilities - Trade payable - Other current liabilities - Total outstanding dues of micro enterprises and small enterprises - Other current liabilities - Other current liabilities - Trade payable - Other current liabilities - Total outstanding dues of creditors other than above - Other current liabilities - Total outstanding dues of creditors other than above - Trade payable - Other current liabilities - Trade payable - Total outstanding dues of creditors other than above - Trade payable - Total outstanding dues of creditors other than above - Trade payable - Total outstanding dues of creditors other than above - Trade payable - Total outstanding dues of reditors other than above - Trade payable - Total outstanding dues of reditors other than above - Total outstanding dues of reditors other than above - Trade payable - Total outstanding dues of reditors other than above - Trade payable - Total outstanding dues of reditors other than above - Trade payable - Trade payable		Total equity	11,986	11,
Financial liabilities - Borrowings - Other financial liabilities - Lease liabilities - Lease liabilities - Deffered tax liabilities (net) Provisions Total non - current liabilities Gurrent liabilities Financial liabilities - Borrowings - Lease labilities - Trade payable Total outstanding dues of micro enterprises and small enterprises - Other financial liabilities Other current liabilities 1,986 2 10 2 3 4 5 11 6 7 7 7 7 7 7 7 7 7 7 7 7 7 7 7 7 7	2			
- Borrowings 1,355 1 - Other financial liabilities 7,293 7 - Lease liabilities 16 16 1 Deffered tax liabilities (net) 998 Provisions 196 Current liabilities 9,858 196 Current liabilities 9,858 196 - Borrowings 4,984 4 - Lease laibilities - 1 - Trade payable Total outstanding dues of micro enterprises and small enterprises 46 Total outstanding dues of creditors other than above 1,986 2 - Other current liabilities 951 118 Provisions 136				
- Other financial liabilities 7,293 7 - Lease liabilities 16 16 Deffered tax liabilities (net) 998 Provisions 196 Current liabilities 9,858 196 Current liabilities 9,858 196 Current liabilities 4,984 4				
- Lease liabilities Deffered tax liabilities (net) Provisions Total non - current liabilities Gurrent liabilities Financial liabilities - Borrowings - Lease labilities - Trade payable Total outstanding dues of micro enterprises and small enterprises - Other financial liabilities - Other funancial liabilities Other current liabilities 118 Provisions				1,!
Deffered tax liabilities (net) Provisions Total non - current liabilities Current liabilities Financial liabilities - Borrowings - Lease labilities - Trade payable Total outstanding dues of micro enterprises and small enterprises - Other financial liabilities - Other financial liabilities - Other current liabilities 118 Provisions				7,3
Provisions Total non - current liabilities Gurrent liabilities Financial liabilities - Borrowings - Lease labilities - Trade payable Total outstanding dues of micro enterprises and small enterprises - Other financial liabilities - Other financial liabilities Other current liabilities 118 Provisions				•
Total non - current liabilities Gurrent liabilities Financial liabilities - Borrowings - Lease laibilities - Trade payable Total outstanding dues of micro enterprises and small enterprises - Total outstanding dues of creditors other than above - Other financial liabilities Other current liabilities Provisions				9
Gurrent liabilities Financial liabilities - Borrowings - Lease laibilities - Trade payable Total outstanding dues of micro enterprises and small enterprises Total outstanding dues of creditors other than above - Other financial liabilities Other current liabilities Provisions 4,984 46 46 47 48 48 49 49 40 40 40 40 40 40 40 40 40 40 40 40 40		Provisions	196	
Financial fiabilities - Borrowings - Lease laibilities - Trade payable - Trade payable Total outstanding dues of micro enterprises and small enterprises Total outstanding dues of creditors other than above - Other financial liabilities Other current liabilities Provisions 4,984 46 46 47 48 48 49 49 40 40 40 40 40 40 40 40 40 40 40 40 40	3		9,858	10
- Borrowings 4,984 4 - Lease laibilities Trade payable Total outstanding dues of micro enterprises and small enterprises 46 Total outstanding dues of creditors other than above 1,986 2 - Other financial liabilities 951 1 Other current liabilities 118 Provisions 136				
- Lease laibilities - Trade payable Total outstanding dues of micro enterprises and small enterprises 46 Total outstanding dues of creditors other than above 1,986 2 - Other financial liabilities 951 1 Other current liabilities 118 Provisions 136		Financial liabilities		
- Trade payable Total outstanding dues of micro enterprises and small enterprises 46 Total outstanding dues of creditors other than above 1,986 2 - Other financial liabilities 951 1 Other current liabilities 118 Provisions 136			4,984	4,0
Total outstanding dues of micro enterprises and small enterprises 46 Total outstanding dues of creditors other than above 1,986 2 - Other financial liabilities 951 1 Other current liabilities 118 Provisions 136		- Lease falbilities	-	
Total outstanding dues of creditors other than above 1,986 2 - Other financial liabilities 951 1 Other current liabilities 118 Provisions 136				
- Other financial liabilities 951 1 Other current liabilities 118 Provisions 136		Total outstanding dues of micro enterprises and small enterprises	46	
Other current liabilities 118 Provisions 136		Total outstanding dues of creditors other than above	1,986	2,
Other current liabilities 118 Provisions 136		- Other financial liabilities		1,
		Other current liabilities	118	
		Provisions		
		Total assess link little		8



lusur



CIN:L15201PB1973PLC003746

CONSOLIDATED CASH FLOW STATEMENT FOR THE SIX MONTHS ENDED 30 SEPT, 2021



(Rs. in Lakhs)

	The second secon		(1 to: III COMIO
		For the	For the
		Year Ended	Year Ended
		31st March, 2021	31st March, 2021
A.	Cash flow from operating activities:		
	Net profit before taxation	87	326
	Adjustments for:		
	Depreciation and amortisation expense	327	875
	Finance costs	372	821
	Liabilities no longer required written back	(308)	(29
	Provision for doubtful debts/ bad debts/ balance written off	4	5
	Provision for slow / non moving inventory / others	-	7
	Loss/ (Gain) on sale of properties, plant & equipment	-	(2
	Interest income	(11)	(9
	Operating profit before working capital changes	471	1994
	Changes in working capital		
	Adjustments for (increase) / decrease in operating assets:		
	Inventories	1263	2571
	Trade receivables	(530)	(2121
	Other current & non current assets	260	(1577
	Adjustments for increase / (decrease) in operating liabilities:		
	Trade payables	(757)	(322
	Other current & non current liabilities	(232)	874
	Provision	(10)	(3
	Cash Generated From Operations	466	1415
	Income tax (paid) /refund (net)	· (12)	(82
	Net cash flow from operating activities (A)	454	1333
В.	Cash flow from investing activities:		
	Capital expenditure on property , plant and equipments (including CWIP)	(261)	(784
	Investment in boilogical assets	36	(9
	Proceeds from sale of properties , plant and equipment		30
	Interest received	11	ç
	Net cash flow used in investing activities (B)	(214)	(754
C.	Cash flow from financing activities:		
	Repayment of borrowings	96	192
	Repayment of lease liabilities	(52)	(116
	Finance costs paid	(372)	(82
	Net cash flow used in financing activities (C)	(328)	(74
	Net increase / (decrease) in cash & cash equivalents (A+B+C)	(88)	(166
	Cash and cash equivalents at the beginning of the year	92	258
	Cash and cash equivalents at the end of the year	4	92

For and on behalf of the Board of Directors of Milkfood Ltd

Place: New Delhi

Date: 12th November, 2021



NEW DELHI M

(K.K.Kohli) Director DIN:00127337

me

Notes:

- The unaudited consolidated financial results of the Company have been reviewed by the Audit Committee and approved by the Board of Directors at their respective meetings held on November 12, 2021. The statutory auditors have carried out limited review under regulation 33 of the SEBI (Listed Obligations and Disclosure Requirement) Regulation, 2015 and expressed an modified audit opinion on these results.
- The financial results of the Company have been prepared in accordance with Indian Accounting Standards (Ind AS) notified under the Companies (Indian Accounting Standards) Rules, 2015 as amended by the Companies (Indian Accounting Standards) (Amendment) Rules, 2016.
- The group company is operating under a single segment i.e., "Dairy Products comprising Ghee, Milk Powder, Casein & Whey Powder" and therefore there are no reportable segments as per IND AS-108" Operating Segment".
- 4 Contingent Liabilities Claims against the company not acknowledged as debts Rs. 78 Lacs as certified by the management.
- 5 Deferred tax Liability /Assets, provision for non-moving inventories is recognized at the year end.
- Trade receivables/payable/advance to suppliers & security deposits(received & made) balances are confirmed at the year end. The classification of these balances as current/non-current are certified by the management. In the opinion of the management trade receivables, trade payables, advance to suppliers/employees and security deposits are good for recovery/payment.
- The company has taken a view on the basis of technical advice that plant in the dairy industry use non-corrosive raw materials, the expected life of the plant and machinery should be 35 years against which the company is providing depreciation on the basis of 20 years of life.
- The calculation for financial year 2016-17 onwards on the basis of 35 years, expected life has resulted into excess depreciation of Rs. 6.98 Crores. The amount of net diminution in the value of certain plant and machinery amounts to Rs. 4.26 Crore. The company has taken the excess depreciation of Rs. 2.72 Crores in the current year profit and loss accounts. Thus according to IND AS-8 the reserves and assets of the company are over stated by the said sum.
- The outbreak of Covid-19 pandemic has caused significant disturbance and slowdown of economic activities globally. The lockdowns ordered by most of the State Government have resulted in slow down in economic activities and also the business operations of the Company in terms of sales and production. The Revenue from operations for the half year ended 30.09.2021 has fallen by Rs 2390 Lacs resulting in decline in the Profits before tax by Rs 97 Lacs as compared to the corresponding figures of half year ending 30.09.2020. The management has considered the effects that has resulted from the pandemic on the generation of revenue, stocks, recoverabilty of Trade Receivables and carrying value of the assets. Based on the current indicators of future economic conditions and company engaged in dairy business (essential services), the management expects to generate sufficient revenue, recover the receivables and dispose of stocks. The management is closely monitoring the situation regarding any material changes in future economic conditions. Given the uncertainties, the final impact on Company's ability to recover assets in future may differ from that estimated as at the date of approval of these financial results. The Production Capacity of one plant remained under utililized due to less demand of Bulk Pack Ghee on account of Covid 19 pandemic. Manangement is of the view that this is the temporary phase and the plant will be substantially utilized for generating revenue when the demand of Bulk Pack Ghee increases in the subsequent quarters as the pandemic situation improves. The revenues have started improving in the recent months.
- Goods and Service Tax Department is generally verifying the transaction of the dealers vis input tax credit. In this regard, they have also carried out the verification of ITC of Four Dealers. The company has been cooperating in the investigating proceedings and has partially deposited a sum of Rs 16.27 Crores as Tax voluntarily under protest in the previous year. Legally the company has been advised of its success as the entire payment to the dealers is made through banking channels for purchases. The amount paid to the department under protest is shown as GST recoverable. Company has not received any show cause notice in this regard.

NEW

- Other Income includes interest of Rs.26.91 Lakhs receivable from the party on account of settlement arrived subsquent to the date of financial results.
- 12 Previous period figures have been recast/regrouped/reclassified wherever necessary to make them comparable with those of current period.

For and on behalf of Board of Directors Milkfood Limited

(K.K.Kohli) Director DIN:00127337

Date: 12th November , 2021

me

